Research Note

Performance Evaluation of a Hierarchical Rate Allocation Algorithm in the Presence of Background VBR Traffic

P. Goudarzi^{*} and **F.** Sheikholeslam¹

The proportional fairness criterion, which was first proposed by F.P. Kelly and his colleagues, has a number of properties in allocating user rates. For example, it resembles the AIMD in the TCP-Vegas [1] in rate allocation to users and there exists a well-established stability analysis in Kelly's work relating to the stability of the rate allocation algorithm. Another outstanding feature is that Kelly et al. try to solve the optimization problem of maximizing the aggregate utility of users in a distributed manner, by decomposing the overall system problem into two subproblems. These subproblems can be solved by the network and individual users by introducing a pricing scheme [2]. In the current work, a new high-speed second-order rate allocation algorithm has been proposed, which is based on the Jacobi method. The performance of the algorithm, under user arrival and departure and background variable bit-rate traffic, is evaluated, in comparison with the conventional Kelly's algorithm. Simulation results show that the proposed method outperforms that of Kelly in convergence speed. For short-time users, the proposed algorithm assigns more rates than that of Kelly.

INTRODUCTION

Congestion control is accomplished by data networks in two different methods. These methods are ratebased and window-based methods. In window-based methods, the number of outstanding packets in the network is regulated by adjusting the size of a socalled *congestion window* to some reference value [3]. In rate-based methods, the network and user traffic are considered as fluid flows and some rates are allocated to users, based on some algorithms, such as the Kelly method [4], in order to achieve some fairness criteria in rate allocation. There are plenty of fairness criteria, such as max-min, proportional and minimum potential delay fairness in [5]. Selecting a fairness criterion depends on the network's designer strategy. For example, in the max-min criterion, the attention is strictly on users with lowest rates, whereas, in the proportional criterion, the objective is maximizing the overall throughput, less attention is paid to lower rate users and users who use long routes in the network are more penalized. In the minimum potential delay criterion, L. Massoulié et al. define a delay measure in terms of user throughput and try to minimize that delay [5].

In this paper, it is assumed that the network traffic can adapt itself to network conditions. In other words, the term 'elastic' is used for the traffic, which was introduced by S. Shenker in [6]. As well-known examples of such a traffic type, one can mention TCP traffic on the current Internet and ABR traffic in ATM networks.

For increasing the convergence speed of Kelly's first order algorithm, one can use the benefits of the well-known second-order algorithms, such as Jacobi or Newton [7].

On the other hand, the impression of using a hierarchical model for reducing the communication overhead in rate allocation is thoroughly discussed in [8] and references therein. So, in the current work, a second-order hierarchical model is built up to increase convergence speed and reduce communication overhead simultaneously.

The structure of the paper, is as follows. In the

^{*.} Corresponding Author, IT Faculty, Multimedia Research Group, Iran Telecom. Research Center, P.O. Box 1439955471, Tehran, I.R. Iran.

^{1.} Department of Electrical Engineering, Isfahan University of Technology, Isfahan, I.R. Iran.

following section, some related works are reviewed, specially the work of F.P. Kelly, in designing a distributed optimal rate allocation model. Then, the developed high-speed method is more closely described. After that, simulation results are presented and, finally, the paper offers conclusion.

BACKGROUND

Consider a network with a set, J, of resources or links and a set, \mathfrak{R} , of users and let c_j denote the finite capacity of link $j \in J$. Each user, r, has a fixed route, R_r , which is a nonempty subset of J. When the allocated rate to the user, r, is x_r , user r receives utility $U_r(x_r)$. The utility, $U_r(x_r)$, is an increasing, strictly concave and continuously differentiable function of x_r over the range, $x_r \geq 0$. Furthermore, assume that the utilities are additive, so that the aggregate utility of rate allocation $\chi = (x_r, r \in \mathfrak{R})$ is: $\Sigma_{r \in \mathfrak{R}} U_r(x_r)$. This is a reasonable assumption, since these utilities are those of independent network users. Assume that user utilities are logarithmic. Kelly's formulation for the proportionally fair rate allocation is [4]:

$$x_r[n+1] = \left\{ x_r[n] + k_r \cdot \left(\omega_r \quad x_r[n] \cdot \sum_{j \in R_r} \mu_j[n] \right) \right\}^+, \quad (1)$$

where:

$$\mu_j[n] = p_j\left(\sum_{s:j\in R_s} x_s[n]\right), \qquad \{x\}^+ \triangleq \max(0, x).$$
(2)

Parameter k_r controls the speed of convergence in Equation 1. $p_j(y)$ is the amount with which link jpenalizes its aggregate traffic, y. It is a non-negative, continuous increasing function and tends to infinity as aggregate rate, y, tends to link capacity c_j . Given λ_r , user, r, selects an amount that it is willing to pay per unit time, ω_r , and receives a rate, $x_r = \omega_r/\lambda_r$.

One of the interpretations is that, by using Equation 1, the system tries to equalize ω_r with $x_r[n]$. $\sum_{j \in R_r} \mu_j[n]$ by adjusting the $x_r[n]$ value. Systems 1 and 2 show that the unique equilibrium, x_r^* , is the solution of the following equation:

$$\omega_r = x_r^* \cdot \sum_{j \in R_r} p_j (\sum_{s:j \in R_s} x_s^*), \qquad r \in \mathfrak{R}.$$
 (3)

HIGH-SPEED ALGORITHM

The high-speed algorithm is composed of a two-level hierarchical structure [8]. First, consider Figure 1. Let one assume that the network consists of 11 elastic sources. These sources are partitioned in four different groups. The aggregate traffic associated with members

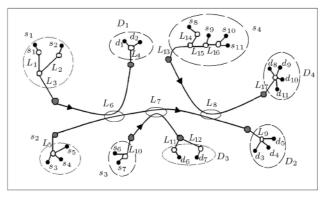


Figure 1. A network with two levels of hierarchy.

of a group traverses some common links in the network. Such a group of users, with the same aggregate traffic path through the network, is called a virtual user [8]. In Figure 1, dotted lines show the boundaries of the virtual users and thick lines show the trajectory of each virtual user's traffic that is traversing through the common links (these links are denoted by letters L_6 , L_7 and L_8). Each source (destination) of information is denoted by s (d) and, as mentioned before, the rate associated with each (source, destination) pair is denoted by x. Links are unidirectional.

As Kelly has shown in [4], optimal rates of users are:

$$x_r^* = \omega_r / \lambda_r^*, \qquad r \in \mathfrak{R},$$

where:

$$\lambda_r^* = \sum_{j \in R_r} p_j \left(\sum_{u:j \in R_u} x_u^* \right).$$

Since it is assumed that congestion may only occur in the common links, it may be assumed that λ_r^* is only affected by common links and is approximated by:

$$\lambda_r^* \cong \sum_{\substack{j \in R_r \\ \&j \in \text{ Common-links}}} p_j \left(\sum_{u:j \in R_u} x_u^* \right).$$
(4)

For example, for users s_1 and s_2 in Figure 1, one would have:

$$x_1^* = \frac{\omega_1}{\lambda_1^*}, \qquad x_2^* = \frac{\omega_2}{\lambda_2^*}.$$
 (5)

Define:

$$\Lambda_1^* \triangleq p_6 \left(\sum_{u: L_6 \in R_u} x_u^* \right)$$

where Λ_1^* is the aggregate penalty of users s_1 and s_2 (λ_1^* and λ_2^*) in common links (link 6 in this case). Then,

at the equilibrium point, the aggregate rate of virtual user 1 is:

$$x_1^* + x_2^* = \frac{\omega_1}{\lambda_1^*} + \frac{\omega_2}{\lambda_2^*} \cong \frac{\omega_1 + \omega_2}{\Lambda_1^*}.$$
 (6)

In other words, virtual user 1 might be regarded as a user with logarithmic utility function $(\Omega_1 \log(\chi_1))$, in which:

$$\Omega_1 = \omega_1 + \omega_2.$$

If one denotes the aggregate rate of virtual user 1 with χ_1 , at the equilibrium point, one has:

$$\chi_1^* = \frac{\omega_1 + \omega_2}{\Lambda_1^*}.\tag{7}$$

By considering Equations 5 and 7 and the assumption that $\lambda_1^* \cong \Lambda_1^*$, one has:

$$x_1^* \cong \frac{\omega_1}{\Omega_1} \cdot \chi_1^*. \tag{8}$$

Now, in mathematical terms [8], let $S \triangleq \{S_i | i = 1, 2, \dots, Q\}$ and $\mathcal{D} \triangleq \{\mathcal{D}_i | i = 1, 2, \dots, Q\}$ be the sets that represent the virtual sources and virtual destinations, where Q represents the number of virtual sources (destinations). For example, in Figure 1, one has Q = 4 and $S_3 = \{s_6, s_7\}, \mathcal{D}_3 = \{d_6, d_7\}.$

If the rate associated with virtual user i at iteration n is denoted by $\chi_i[n]$ and the rate of end users (as mentioned before) is denoted by a small letter x, the algorithm behaves in the following manner.

At the beginning, the algorithm works at the first level of hierarchy and allocates rates to the virtual sources using some high-speed algorithm (such as the Jacobi method). Then, each virtual user assigns some proportions of its rate to each end-user within the virtual user. Afterwards, by defining a temporary variable, w, each user updates its corresponding wparameter and when these new parameters are sent back to the virtual users, the first-level algorithm repeats its computations.

If the assumption in Equation 4 is true, when the system is in the vicinity of the point of equilibrium, users' rates are close to the optimal ones. It has been shown in [9] that, by repeating this procedure, the rates will converge to the optimal ones. It must be emphasized here that the w parameters, which are updated in the algorithm by end-users, are not an interpretation of users' willingness to pay (in contrast with what is discussed in [4] about ω) and are merely temporary variables. The rate assignment by virtual user i to a user, u, located within virtual user i is, as follows:

$$x_{u}[n+1] = \chi_{i}[n] \cdot \frac{w_{u}[n]}{W_{i}[n]}, \qquad n = 0, 1, 2, \cdots,$$

$$i = 1, 2, \cdots, Q, \qquad u \in i,$$
(9)

where notation $u \in i$ means that user u is located within virtual user i and:

$$W_i[n] \triangleq \sum_{u \in i} w_u[n]. \tag{10}$$

Updating $\chi_i[n]$ in Equation 9 is as the Jacobi iteration [7] $(i = 1, 2, \dots, Q)$:

$$\chi_i[n+1] = \left\{ \chi_i[n] + K_i \cdot \frac{W_i[n] \ \chi_i[n] \cdot \Lambda_i[n]}{\Lambda_i[n] + \chi_i[n] \cdot \frac{\partial}{\partial \chi_i(t)} \Lambda_i(t)|_{t=n}} \right\}^+,$$
(11)

where $\chi_i[0] = \varepsilon \cong 0, \forall i \text{ and, also,}$

$$\Lambda_i[n] \triangleq \sum_{\substack{j \in R_{S_i} \\ \& j \in \text{ Common-links}}} p_j\left(\sum_{u: j \in R_u} \chi_u[n]\right).$$

Each w parameter is updated in a time scale which is much larger than that of x's, using the following relation:

$$w_{u}[n+1] = \left\{ \begin{cases} w_{u}[n] + \alpha_{u} \cdot \left(\frac{\frac{\omega_{u}}{\lambda_{u}[n]} & \frac{w_{u}[n]}{\lambda_{i}[n]}}{\frac{\omega_{u}}{\lambda_{u}[n]}}\right) \end{cases}^{+} \text{ for } n = 0, N, 2N, \cdots \\ w_{u}[n] & \text{ otherwise} \end{cases} \right.$$

$$i = 1, 2, \cdots, Q, \qquad u \in i, \tag{12}$$

where $w_u[0] = w_u$ (the user-logarithmic utility function parameter), $u \in i, i = 1, 2, \dots, Q$ and N is some large positive integer. α_u is some positive constant (0 < $\alpha_u < \delta_u, \forall i, u \in i$) that controls the convergence speed in Equation 12 and $\delta_u > 0$ is an upper bound for α_u [9].

Equation 11 is, in fact, a form of the projected Jacobi method, as Bertsekas et al. have defined in [7]. The idea behind Equation 12 is that users should try to adjust their final rates, which are assigned to them by a first level algorithm, i.e. $(w_u[n]/\Lambda_i[n])$ to the Kelly's rate, i.e. $(\omega_u/\lambda_u[n])$, by changing their w parameters. At the equilibrium point of the iteration (Relation 12), one has:

$$w_u^* = \frac{\omega_u}{\lambda_u^*} \Lambda_i^*, \qquad \forall i, \ \forall u \in i.$$
(13)

Also, at equilibrium, from Equations 9 and 11, one has:

$$x_{u}^{*} = \chi_{i}^{*} \cdot \frac{w_{u}^{*}}{W_{i}^{*}}, \qquad W_{i}^{*} = \chi_{i}^{*} \cdot \Lambda_{i}^{*}, \qquad \forall i, \ \forall u \in i. \ (14)$$

From Equations 13 and 14, it can be concluded that $x_u^* \cdot \lambda_u^* = \omega_u, \forall u$, i.e. eventually, the user rates reach the same optimal rates derived by Kelly in Equation 3.

The stability property of this algorithm is discussed, in detail, in [9].

As discussed in [8], one of the main advantages of the proposed hierarchical method is in reducing the number of communication overheads between the network elements.

But, as a rule of thumb, if one wants to compare the complexity of the proposed method with that of Kelly, it has been shown in the sequel that the two algorithms benefit, approximately, from the same order of complexity. As known, the proposed method uses the Jacobi method in the first level of hierarchy. It can be inferred from Equation 11 that this method needs approximately twice as many computations as in the Gradient descent method in Kelly's algorithm in Equation 1. But, if one even assumes in an extreme case, that each virtual user consists of two end-users, the total number of required computations is onehalf that of Kelly at this level of hierarchy. Also, if one assumes that 'N' is large, the computation in Equation 12 does not impose any important burden on the order of computations. So, the complexity of the two methods is approximately of the same order. It must be mentioned that, if the number of existing users in each virtual user increases, the required number of computations can be reduced even more effectively.

SIMULATION RESULTS

Consider the network topology of Figure 2, which is composed of 87 elastic users and 94 links. Gray nodes

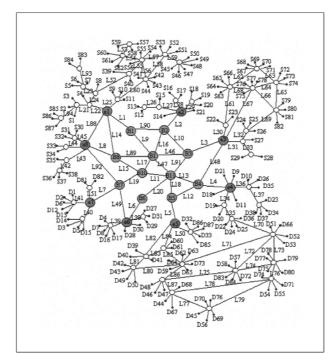


Figure 2. Simulated network topology.

are the network's backbone boundary. Simulation results are composed of two parts.

Part One

In part one, one assumes that odd-numbered users (for example, user $1, 3, 5, \cdots$) arrive in the system with a Poisson distribution and their existences persist with an exponential distribution and it is assumed that evennumbered users persist all over the simulation time. In this part, it is assumed that links 11, 15, 17, 47, 48, 49and 91 are bottlenecks and their capacities are listed in Table 1. Other link capacities are selected much larger than the bottleneck links, such that they cannot impose any important effect on the rate assignment algorithm. In Kelly's method, $k_r = 0.00005, r \in \Re$ have been selected and, in the proposed method, $K_i =$ $0.00005, i = 1, 2, \dots, Q$ have been selected. Q = 22, $N\,=\,1000$ and $\alpha_i\,=\,0.6$ have been selected for each i in Equation 12. As mentioned before, the users' utility functions are logarithmic and their ω parameters are given in Table 2. Link penalty functions in the Kelly method and the proposed method are selected, according to Relations 15 and 16, respectively, with $\varepsilon_1 = 10^{-2}$ and $\varepsilon_2 = 10^{-8}$, which are selected small enough to approximate an exact penalty function.

$$p_j(y) = (y \quad c_j + \varepsilon_1)^+ / \varepsilon_1^2, \qquad j \in J, \tag{15}$$

$$p_j(y) = \varepsilon_2. \ \tan(\Box . y/(2c_j)), \qquad j \in J.$$
 (16)

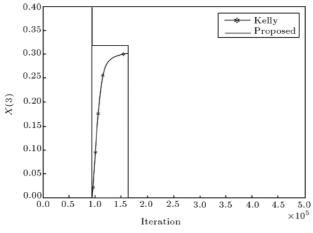
In Figures 3 to 6, the rates allocated to two temporary users and two permanent users are compared. As can be verified, the rate allocated to short-time users in the proposed algorithm is larger than that of Kelly, but, instead, as simulations show, the rate allocated to permanent users may sometimes be less in the proposed method. It can be concluded that, in most real-time regimes, unless some short-time greedy and bandwidth consuming application, such as video, is present, the proposed method is more suitable than that of Kelly. The decline in the rate of permanent users is the direct consequence of rising in the rate of the more bandwidth consuming temporary users, which reside in the same virtual user as the permanent ones.

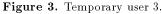
 Table 1. Bottleneck link capacities in part one.

Capacity	Bottleneck Link	Capacity	Bottleneck Link	
5	11	10	15	
7	17	5	47	
3	48	8	49	
22	91			

ω	\mathbf{User}	ω	User	ω	\mathbf{User}	ω	User
1	0.05	23	0.04	45	0.04	67	0.03
2	0.05	24	0.07	46	0.07	68	0.025
3	0.03	25	0.025	47	0.03	69	0.025
4	0.03	26	0.03	48	0.025	70	0.03
5	0.04	27	0.02	49	0.025	71	0.05
6	0.07	28	0.05	50	0.03	72	0.05
7	0.03	29	0.03	51	0.05	73	0.03
8	0.025	30	0.03	52	0.05	74	0.03
9	0.025	31	0.04	53	0.03	75	0.04
10	0.03	32	0.07	54	0.03	76	0.07
11	0.02	33	0.025	55	0.04	77	0.03
12	0.05	34	0.03	56	0.07	78	0.025
13	0.03	35	0.02	57	0.03	79	0.025
14	0.03	36	0.05	58	0.025	80	0.03
15	0.04	37	0.03	59	0.025	81	0.05
16	0.07	38	0.03	60	0.03	82	0.05
17	0.025	39	0.07	61	0.05	83	0.03
18	0.03	40	0.023	62	0.05	84	0.03
19	0.02	41	0.05	63	0.03	85	0.04
20	0.05	42	0.05	64	0.03	86	0.07
21	0.03	43	0.03	65	0.04	87	0.03
22	0.03	44	0.03	66	0.07		

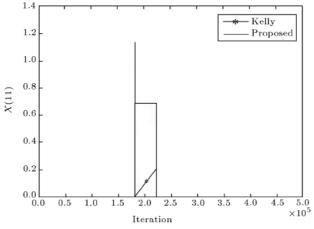
Table 2. Users' utility parameters in part one.

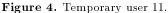




Part Two

In part two, a similar approach to that of Walrand [3] and Başar [10] has been adopted for simulating the rates allocated to users with different propagation delays. The OPNET discrete-event simulator has been used. It is assumed that those users whose numbers are multiples of 5 (such as $5, 10, 15, \cdots$) act as background variable bit rate traffic for other users. The bottleneck





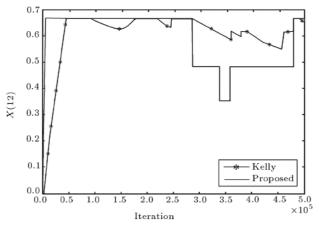


Figure 5. Permanent user 12.

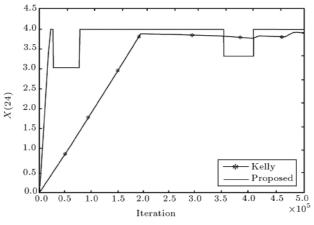


Figure 6. Permanent user 24.

links are the same as part one, but, their capacity is selected to be 800 kbps, whereas other link capacities are selected to be 800 Mbps. All link propagation delays are set to 5 ms. It is assumed that sources have data for sending at all times (greedy sources). All links' buffer sizes are set to 100 packets and, so, loss occurs in the network. The go back n method has been used for resending the packets that are doubly acknowledged. Links' scheduling discipline is FIFO. As in TCP, the slow-start method is used for initializing the rate allocation [11].

Receivers' congestion window sizes are set to unity and sender congestion window size [11] in the Kelly and Jacobi method are updated, according to Relations 17 and 18, respectively:

$$\operatorname{cwnd}_{r}[n+1] = \{\operatorname{cwnd}_{r}[n] + k_{r}.\operatorname{RTT}_{r}[n]$$
$$.(\omega_{r} \quad \frac{\operatorname{cwnd}_{r}[n]}{\operatorname{RTT}_{r}[n]}.d_{r}[n])\}^{+}, \qquad (17)$$

$$CWND_{i}[n+1] = \{CWND_{i}[n] + K_{i}.RTT_{i}[n]$$
$$.(W_{i}[n] - \frac{CWND_{i}[n+1]}{RTT_{i}[n]}.d_{i}[n])/D_{i}[n]\}^{+},$$
(18)

where CWND and cwnd are the congestion windows associated with the end and virtual users, respectively, and:

$$D_{i}[n] \triangleq \left| d_{i}[n] + \frac{\operatorname{cwnd}_{i}[n]}{\operatorname{RTT}_{i}[n]} \right|$$
$$\cdot \left(\frac{d_{i}[n] \quad d_{i}[n-1]}{\frac{\operatorname{cwnd}_{i}[n]}{\operatorname{RTT}_{i}[n]} \quad \frac{\operatorname{cwnd}_{i}[n-1]}{\operatorname{RTT}_{i}[n-1]}} \right) \right|,$$

and :

$$d_r[n] = \operatorname{RTT}_r[n] \quad \overline{d}_r.$$
(19)

 \overline{d}_r is the user, r, propagation delay and its round trip time is RTT_r. Also, $k_r = K_r = 0.0003$ has been used.

It is important that, as congestion occurs only in the bottleneck links located in the commonlinks, the rate allocation algorithm only consists of Equations 9 and 11, and Equation 12 has no effect on the rate allocation algorithm.

The simulation results for users in Figure 2 are depicted in Figures 7 to 10. In these figures, the proposed second order method has been compared with Kelly's method and TCP. It can be verified that the proposed method outperforms that of Kelly in convergence speed.

On the other hand, another outstanding feature of the proposed rate allocation strategy is that the user rates in the proposed method and that of Kelly, have less fluctuations, with respect to TCP. Also, the rate allocation is TCP friendly [12], because none of the allocated rates in the Jacobi or Kelly methods are greater than their corresponding TCP rate allocations.

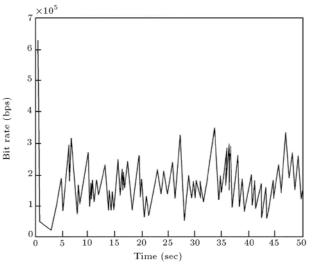


Figure 7. Background traffic 25.

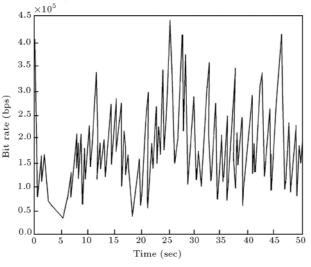


Figure 8. Background traffic 85.

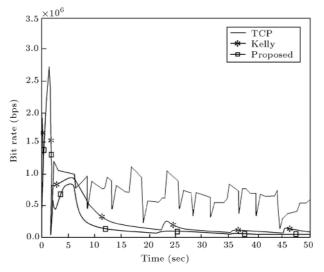


Figure 9. Rate allocated to user 8.

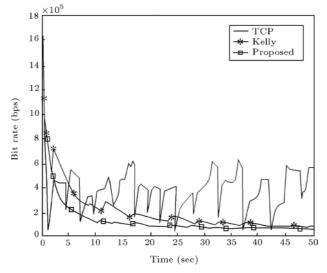


Figure 10. Rate allocated to user 14.

As Equations 17 and 18 use only the RTT and propagation delay of the connection, they can be implemented in an end-to-end manner, even on the current Internet.

CONCLUSION

In the current paper, the performance of a high-speed second-order algorithm has been compared with the conventional Kelly algorithm in the users arrival and departure and background traffic aspect. Simulation results show that the proposed method allocates more rates to temporary users and, hence, is a good candidate for some real-time applications. In the presence of variable bit rate background traffic, the proposed algorithm outperforms that of Kelly in convergence speed.

REFERENCES

1. Gibbens, R.J. and Kelly, F.P., Resource Pricing and the Evolution of Congestion Control (June 1998), Available: http://www.statslab.cam.ac.uk/~frank

- Brakmo, L.S. and Peterson, L.L. "Tcp Vegas: End to end congestion avoidance on a global internet", *IEEE J. Select. Areas Commun.*, 13, pp 1465-1480 (Oct. 1995).
- Mo, J. and Walrand, J. "Fair end-to-end windowbased congestion control", *IEEE/ACM Transactions* on Networking, 8(5), pp 556-567 (Oct. 2000).
- Kelly, F.P., Maulloo, A.K. and Tan, D.K.H. "Rate control for communication networks: Shadow prices, proportional fairness and stability", J. Oper. Res. Soc., 49(3), pp 237-252 (Mar. 1998).
- Massoulié, L. and Roberts, J. "Bandwidth sharing: Objectives and algorithms", in *Proc. IEEE INFO-COM*, 3, pp 1395-1403 (1999).
- Shenker, S. "Fundamental design issues for the future internet", *IEEE J. Selected Areas Commun.*, 13(7), pp 1176-1188 (Sept. 1995).
- Bertsekas, D. and Tsitsiklis, J., Parallel and Distributed Computation, Englewood Cliffs, NJ, Prentice-Hall (1989).
- Goudarzi, P., Saidi, H. and Sheikholeslam, F. "Investigation of user arrival and departure in a highspeed proportionally-fair rate allocation algorithm", *IST2003*, Isfahan, I.R. Iran (16-18 Aug. 2003).
- Goudarzi, P., Saidi, H. and Sheikholeslam, F. "A fuzzy-hierarchical algorithm for proportionally-fair rate allocation to elastic users", *IEICE Trans. On Commun.*, **E87-B**(11), pp 3203-3215, Tokyo, Japan (Nov. 2004).
- Alpcan, T. and Başar, T. "Utility-based congestion control schemes for internet-style networks with delays", *INFOCOM*, 3, pp 2039-2048 (2003).
- Tanenbaum, A.S., Computer Networks, 3rd Edition, Prentice Hall, New Jersey (1996).
- Keshav, S., Engineering Approach to Computer Networking, Addison Wesley Professional, 1st Edition (1997).