

Sharif University of Technology Scientia Iranica Transactions C: Chemistry and Chemical Engineering http://scientiairanica.sharif.edu



A multi-component reaction for direct access to 4,4'-(phenylmethylene)bis(1*H*-pyrazol-5-ol)-3-carboxylates using nano-NiZr₄(PO₄)₆ in water

J. Safaei-Ghomi^{a,*}, H. Shahbazi-Alavi^a, and A. Ziarati^b

a. Department of Organic Chemistry, Faculty of Chemistry, University of Kashan, Kashan, P.O. Box 87317-51167, Iran.
b. School of Chemistry, College of Science, University of Tehran, Tehran, P.O. Box 14155-6455, Iran.

Received 23 December 2016; received in revised form 11 October 2017; accepted 14 May 2018

 $\begin{array}{l} \textbf{KEYWORDS} \\ \textbf{Multi-component}; \\ \textbf{Water;} \\ \textbf{Pyrazole;} \\ \textbf{Catalyst;} \\ \textbf{One-pot;} \\ \textbf{Nano-NiZr}_4(\textbf{PO}_4)_6. \end{array}$

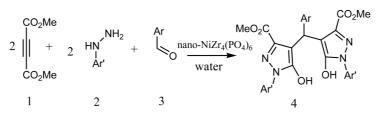
Abstract. An efficient synthesis of 4,4'-(phenylmethylene)bis(*1H*-pyrazol-5-ol)-3carboxylates is achieved by one-pot pseudo five-component reaction of phenylhydrazine, acetylenedicarboxylates, and aromatic aldehydes in the presence of nano-NiZr₄(PO₄)₆ at 60° C in water. Nano-NiZr₄(PO₄)₆ has been characterized by powder X-Ray Diffraction (XRD) and Scanning Electronic Microscopy (SEM). Use of simple and readily available starting materials, excellent yields in short time, reusability of the catalyst, little catalyst loading, and simple operational procedures are some of the important features of this protocol.

© 2018 Sharif University of Technology. All rights reserved.

1. Introduction

Pyrazoles constitute a significant family of heterocyclic compounds for their potential pharmaceutical applications such as anti-cancer [1], antidepressants [2], antiviral [3], anti-inflammatory [4], anti-malarial [5], antibacterial [6], and antiallergic [7] activities. Efficient creation of complex molecules of chemical and biological importance is a challenging issue and has gained substantial interest in recent years [8-9]. Among numerous synthetic methods, the multicomponent reactions (MCRs) are valuable for the expedient creation of chemical libraries of drug-like compounds with high levels of molecular complexity [10,11]. Therefore, the development of new MCR-based methodologies can be regarded as one of the most important facets of

 Corresponding author. Tel.: +98 31 55912385; Fax: +98 31 55912397 E-mail address: safaei@kashanu.ac.ir (J. Safaei-Ghomi) organic chemistry [12]. The synthesis of 1-phenyl-1Hpyrazol-5-ols has been reported using MCR in the presence of $Ce(SO_4)_2.4H_2O$ [13], silica-bonded S-sulfonic acid [14], 1,3,5-tris(hydrogensulfato) benzene [15], 1sulfopyridinium chloride [16], acetic acid [17], and nano- CeO_2 [18]. Some of these methods have certain disadvantages, including long reaction times, use of toxic and non-reusable catalyst, and operation under specific conditions [19,20]. The possibility of accomplishing multicomponent reactions in aqueous media with a heterogeneous catalyst could expand their efficiency from cost-effectiveness and environmental points of view [21,22]. Water has emerged as a versatile solvent in organic reactions as it is an eco-friendly, safe, cheap, nontoxic, and economical reaction medium [23]. $MZr_4(PO_4)_6$ structure ceramics have drawn much interest because of their unique properties and potential applications in diverse fields [24,25]. Accordingly, we used nano-Ni $Zr_4(PO_4)_6$ for the synthesis of pyrazole derivatives. Ideally, nanoscale heterogeneous catalysts should present higher surface areas, which are chiefly responsible for their catalytic activity [26,27].



Scheme 1. One-pot synthesis of 4,4'-(phenylmethylene)bis(1*H*-pyrazol-5-ol)-3-carboxylates using nano-NiZr₄(PO₄)₆.

The use of highly efficient, economic, and recoverable catalysts with low or zero toxicity is essential from the green chemistry perspective [28-30]. Herein, we wish to report a highly efficient procedure for the preparation of 4,4'-(phenylmethylene)bis(1*H*-pyrazol-5-ol)3-car boxylates using nano-NiZr₄(PO₄)₆ in water (Scheme 1).

2. Experimental

2.1. Chemicals and instruments

All organic materials were purchased commercially from Sigma-Aldrich and Merck, and were used without further purification. A multiwave ultrasonic generator (Sonicator 3200; Bandelin, MS 73, Germany), equipped with a converter/transducer and titanium oscillator (horn), 12.5 mm in diameter, operating at 20 kHz with a maximum power output of 200 W was used for the ultrasonic irradiation. The ultrasonic generator automatically adjusted the power level. All melting points were uncorrected and determined in capillary tube on Boetius melting point microscope. FT-IR spectra were recorded with KBr pellets using a 550 Nicolet Magna-IR spectrometer. NMR spectra were recorded on a Bruker 400-MHz spectrometer with DMSO- d_6 as solvent and TMS as internal standard. CHN compositions were measured by Carlo ERBA Model EA 1108 analyser. Powder X-Ray Diffraction (XRD) was carried out on a Philips diffractometer of X'pert Company with monochromatized Zr K α radiation ($\lambda = 1.5406$ Å). In order to investigate particle size and morphology of the nano-Ni $Zr_4(PO_4)_6$ synthesis structures, FE-SEM images of the products were visualized by a HITACHI S4160 Field Emission Scanning Electron Microscope.

2.2. Preparation of nano- $NiZr_4(PO_4)_6$

ZrOCl₂ was used as zirconium source. First, 1 mmol of ZrOCl₂.8H₂O and 1 mmol of Ni(NO₃)₂.2H₂O were added to 15 mL of HO(CH₂)₂OH and sonicated at 30 W power for complete dissolution. Afterwards, 0.8 ml of H₃PO₄ (85%), 4 mmol of NH₄Cl, and 1.4 mL of CH₃NH₂ water solution (25.0-30.0%) were added consecutively and sonicated for 30 min. Then, the reaction mixture was transferred into a Teflon-lined autoclave under autogenous pressure at 200°C for 5 days. When the reaction was completed, dispersed precipitate was obtained. The solid was filtered and washed with distilled water and ethanol for several times. Subsequently, the product was dried at 50°C for 5 h and calcined at 700°C for 2 h. Afterwards, the solid was added to 20 mL of DMF and sonicated at 95 W power for 2 h. Finally, the resulting product was filtered, washed with distilled water and absolute ethanol, and dried at 150°C for 2 h in vacuum to afford pure nano NiZr₄(PO₄)₆ ceramics.

2.3. General procedure for the preparation of 4,4'-(phenylmethylene)bis(1H-pyrazol-5ol)3-carboxylates

Dimethyl acetylenedicarboxylate (2 mmol), phenylhydrazine (2 mmol), and nano NiZr₄(PO₄)₆ ceramics (0.4 mol%) as catalyst in H₂O were mixed and then stirred at room temperature for 5 min. Then, the aromatic aldehyde (1 mmol) was added into the mixture. The new mixture was stirred at 60°C for appropriate time. Then, it was allowed to cool down to room temperature. The formed precipitate was isolated by filtration. The product was dissolved in hot CH₃OH and the catalyst was filtered. After cooling, the crude products were precipitated. The precipitate was washed with EtOH to afford the pure product and then dried well under vacuum pump.

2.4. Physical and spectroscopic data

Methyl 4-((3-(methoxycarbonyl)-5-hydroxy-1-pheny l-1H-pyrazol-4-yl) (4-nitrophenyl) methyl)-5-hydroxy-1-phenyl-1H-pyrazole-3-carboxylate (4a):

Golden powder; m.p. 215-216°C. – IR (KBr): $\nu = 3432.46$, 3073.25, 2954.07, 1731.85, 1600.24, 1515.65, 1443.52, 1344.65, 1213.56, 1113.29, 842.25 cm⁻¹. – ¹H NMR (400 MHz, DMSO- d_6): δ (ppm) = 3.85 (s, 6H, 2OCH₃), 4.83 (2OH exchanged with water of DMSO- d_6), 6.92 (s, 1H, CH), 7.29-7.43 (t, J = 7.6 Hz, 6H, H-Ar), 7.52 (d, J = 8 Hz, 2H, H-Ar), 7.77-7.86 (m, 4H, H-Ar), 8.14 (d, J = 7.6 Hz, 2H, H-Ar). – Analysis for C₂₉H₂₃N₅O₈: calcd. C 61.16, H 4.07, N 12.30; found: C 61.17, H 4.12, N 12.43.

Methyl 4-((3-(methoxycarbonyl)-5-hydroxy-1-phenyl-1H-pyrazol-4-yl)(4-chlorophenyl)methyl)-5-hydroxy-1phenyl-1H-pyrazole-3-carboxylate (4b):

White powder; m.p. 223-225°C. – IR (KBr): $\nu = 3429.06, 3068.75, 2952.83, 1718.92, 1599,48, 1492.72$ cm⁻¹. – ¹H NMR (400 MHz, CDCl₃): δ (ppm) = 3.94

(s, 6H, 2OCH₃), 6.17 (s, 1H, CH), 7.23-7.26 (m, 2H, H-Ar), 7.29-7.32 (m, 2H, H-Ar), 7.35-7.40 (m, 2H, H-Ar), 7.46-7.50 (m, 4H, H-Ar), 7.84-7.90 (m, 4H, H-Ar), 10.59 (2OH). – Analysis for $C_{29}H_{23}$ ClN₄O₆: calcd. C 62.31, H 4.15, N 10.02; found: C 62.22, H 4.15, N 9.87.

Methyl 4-((3-(methoxycarbonyl)-5-hydroxy-1-phenyl-1H-pyrazol-4-yl)(2,3-dichlorophenyl)methyl)-5-

hydroxy-1-phenyl-1H-pyrazole-3-carboxylate (4c): White powder; m.p. 204-205°C. – IR (KBr): $\nu = 3443.18, 2925.75, 1725.23, 1593.02, 1499.96, 1208.67, 1112.19 cm⁻¹. – ¹HNMR (400 MHz, DMSO-d₆): <math>\delta$ (ppm) = 3.76 (s, 6H, 2OCH₃), 4.65 (2OH exchanged with water of DMSO-d₆), 6.73 (s, 1H, CH), 7.12-7.75 (m, 13 H, H-Ar). – ¹³CNMR (100MHz, DMSO-d₆): δ (ppm) = 31.15, 52.06, 105.24, 122.43, 122.65, 126.87, 127.03, 129.14, 129.28, 129.55, 131.56, 131.97, 133.84, 138.34, 157.22, 162.84. – Analysis for C₂₉H₂₂Cl₂N₄O₆: calcd. C 58.70, H 3.74, N 9.44; found: C 58.63, H 3.80, N 9.51.

Methyl 4-((3-(methoxycarbonyl)-5-hydroxy-1-phenyl-1H-pyrazol-4-yl)(2-methylphenyl)methyl)-5-hydroxy-1phenyl-1H-pyrazole-3-carboxylate (4d):

Green powder; m.p. 186-187°C. – IR (KBr): $\nu = 3429.95$, 3027.76, 2954.75, 1722.54, 1600.25, 1494.42, 1122.14, 863.26, 762.83 cm⁻¹. – ¹H NMR (400 MHz, DMSO- d_6): δ (ppm) = 2.20 (s, 3H, CH₃), 3.88 (s, 6H, 2OCH₃), 4.86 (2OH exchanged with water of DMSO- d_6), 6.75 (s, 1H, CH), 6.93-7.76 (m,14H, Ar-H). – ¹³CNMR (100MHz, DMSO- d_6): δ (ppm) = 31.04, 31.95, 52.32, 107.96, 122.83, 123.34, 124.85, 126.97, 127.47, 128.32, 128.45, 129.35, 137.43, 137.52, 138.56, 142.68, 162.45. – Analysis for C₃₀H₂₆N₄O₆: calcd. C 66.91, H 4.87, N 10.40; found: C 66.98, H 4.96, N 10.38.

Methyl 4-((3-(methoxycarbonyl)-5-hydroxy-1-phenyl-1H-pyrazol-4-yl)(phenyl)methyl)-5-hydroxy-1-phenyl-1H-pyrazole-3-carboxylate (4e):

Brown powder; m.p. 285-286°C. – IR (KBr): $\nu = 3427.77, 2954.15, 1707.87, 1599.75, 1575.03, 759.86, 697.47 cm⁻¹. – ¹H NMR (400 MHz, DMSO-<math>d_6$): δ (ppm) 3.36 (s, 6H, 2OCH₃), 3.78 (2OH, exchanged with water of DMSO- d_6), 6.67 (s, CH, 1H), 7.08-7.93 (m, 15H, Ar-H). – ¹³C NMR (100 MHz, DMSO- d_6): δ (ppm) = 32.25, 51.48, 105.36, 121.28, 125.32, 125.67, 128.02, 128.99, 130.54, 137.30, 139.78, 140.22, 158.50, 164.30. – Analysis for C₂₉H₂₄N₄O₆: calcd. C 66.41, H 4.61, N 10.68; found: C 66.46, H 4.72, N 10.58.

Methyl 4-((3-(methoxycarbonyl)-5-hydroxy-1-phenyl-1H-pyrazol-4-yl)(2-chlorophenyl)methyl)-5-hydroxy-1phenyl-1H-pyrazole-3-carboxylate (4f):

White powder; m.p. 269-271°C. – IR (KBr): $\nu = 3420.06, 2957.63, 1723.62, 1595.90, 1552.35, 1207.73, 1131.42, 765.35 cm⁻¹. – ¹HNMR (400 MHz, DMSO-<math>d_6$): δ (ppm) = 3.75 (s, 6H, 2OCH₃), 4.65 (2OH

exchanged with water of DMSO- d_6), 7.36 (s, 1H, CH), 7.51-7.55 (m, 6H, Ar-H), 7.77-7.80 (m, 8H, Ar-H). $-^{13}$ C NMR(100MHz,DMSO- d_6): δ (ppm) = 31.14, 51.67, 102.05, 122.58, 122.82, 127.35, 127.84, 129.38, 129.56, 131.46, 131.92, 133.20, 138.77, 141.06, 151.93, 162.94. – Analysis for C₂₉H₂₃ClN₄O₆: calcd. C 62.31, H 4.15, N 10.02; found: C 62.25, H 4.18, N 10.08.

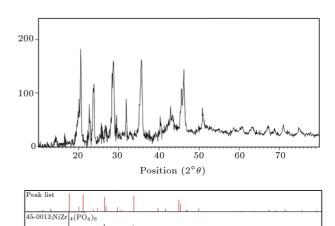
Methyl 4-((3-(methoxycarbonyl)-5-hydroxy-1-phenyl-1H-pyrazol-4-yl)(4-methylphenyl)methyl)-5-hydroxy-1phenyl-1H-pyrazole-3-carboxylate (4g):

Green powder; m.p. 197-199°C. – IR (KBr): $\nu = 3432.33$, 3063.25, 2952.85, 1729.78, 1602.72, 1506.93, 1447.84, 1207.55, 1122.83 cm⁻¹. – ¹H NMR (400 MHz, DMSO- d_6): δ (ppm) = 2.17 (s, 3H, CH₃), 3.74 (s, 6H, 2OCH₃), 4.35 (2OH exchanged with water of DMSO- d_6), 6.68 (s, 1H, CH), 6.75-7.76 (m, 14H, Ar-H). – ¹³C NMR (100MHz, DMSO- d_6): δ (ppm) = 29.3, 31.5, 51.68, 113.85, 122.83, 123.37, 124.86, 125.63, 126.95, 127.44, 128.43, 129.35, 138.52, 142.64, 162.43. – Analysis for C₃₀H₂₆N₄O₆: calcd. C 66.91, H 4.87, N 10.40; found: C 66.97, H 4.95, N, 10.34.

3. Results and discussion

The XRD patterns for nano-NiZr₄(PO₄)₆ nanoparticles are shown in Figure 1. The pattern agrees well with the reported pattern for nano-NiZr₄(PO₄)₆ nanoparticles (JCPDS No. 45-0013). The morphology and particle size of nano-NiZr₄(PO₄)₆ were investigated by Scanning Electron Microscopy (SEM) as shown in Figure 2. The SEM images show particles with diameters in the range of nanometers.

To begin this study, we chose phenylhydrazine (2 mmol), dimethyl acetylenedicarboxylate (2 mmol), and 4-nitrobenzaldehyde (1 mmol) as the standard substrates to search for suitable reaction conditions. Various solvents including DMF, water, CH_3CN , EtOH, and $CHCl_3$ were optimized (Table 1).



After systematic screening was made, we found

Figure 1. The XRD pattern of nano-Ni $Zr_4(PO_4)_6$.

Entry	Conditions	${\bf Catalyst} \ ({\bf mol}\%)$	$Time \ (min)$	Yield $(\%)^{\rm b}$
1	CHCl_3	ZnO(3)	100	17
2	EtOH (reflux)	MgO(4)	50	32
3	H2O $(60^{\circ}C)$	NiO (3)	65	41
4	EtOH (reflux)	CuO(4)	40	28
5	$H_2O~(60^\circ C)$	SnO(3)	55	31
6	$H_2O~(60^\circ C)$	ZnO(3)	38	52
7	$\rm CH_3 CN~(reflux)$	ZnO(3)	45	40
8	$H_2O~(60^\circ C)$	$ZnAl_2O_4$ NPs (1.5)	25	65
9	$\rm CH_3 CN~(reflux)$	nano-Ni $Zr_4(PO_4)_6$ (0.4)	25	63
10	EtOH (reflux)	nano-Ni $\operatorname{Zr}_4(\operatorname{PO}_4)_6$ (0.4)	20	75
11	$H_2O~(60^\circ C)$	nano-Ni $Zr_4(PO_4)_6$ (0.2)	15	87
12	$H_2O~(60^\circ C)$	nano-Ni $Zr_4(PO_4)_6$ (0.4)	15	94
13	$H_2O~(60^\circ C)$	nano-Ni $Zr_4(PO_4)_6$ (0.6)	15	94
14	H_2O (35°C)	nano-Ni $Zr_4(PO_4)_6$ (0.4)	20	77
15	$H_2O~(50^\circ C)$	nano-Ni $Zr_4(PO_4)_6$ (0.4)	15	86
16	$H_2O~(75^\circ C)$	nano-Ni $Zr_4(PO_4)_6$ (0.4)	15	94

Table 1. Optimization of reaction conditions using different catalysts^a.

^a Phenylhydrazine (2 mmol), acetylenedicarboxylates (2 mmol), and 4-nitrobenz-aldehyde (1 mmol). ^b Isolated yield.






Figure 2. SEM image of nano-Ni $Zr_4(PO_4)_6$.

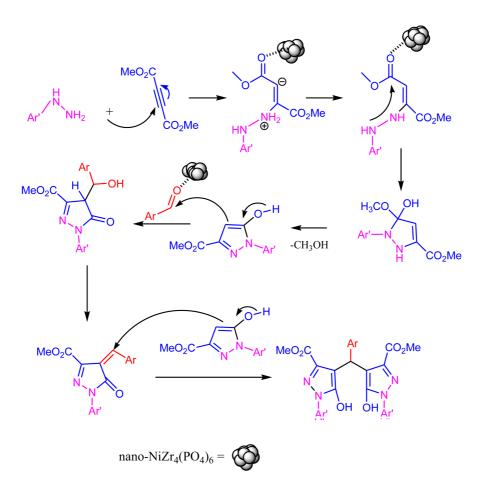
that, in the presence of nano-NiZr₄(PO₄)₆, substrates were transformed into the desired product in an excellent yield. When 0.2, 0.4, and 0.6 mol% of nano-NiZr₄(PO₄)₆ were used, the yields were 87, 94, and 94%, respectively. Therefore, performing the reaction with a higher catalyst loading (0.6 mol%) had no significant effect on yield. In this reaction, the use of polar solvents favoured the reaction mechanism. The catalyst showed best activity in water compared with other organic solvents such as EtOH, CH₃CN, and CHCl₃. Water with a dielectric constant of about 80 carried out reactions in good to excellent yields. Also, the activity and stability of the nano-NiZr₄(PO₄)₆ in water were maximal compared with other solvents for the synthesis of 4,4'-(phenylmethylene)bis(1*H*-pyrazol-5-ol)3-carboxylates. With these optimized conditions in hand, we examined the scope of this multicomponent reaction by using various easily available aldehydes (Table 2).

The mechanism of these domino reactions is presented in Scheme 2. This proposed mechanism is supported by the literature [14,15].

In the recycling procedure of nano-NiZr₄(PO₄)₆, the product was dissolved in hot CH₃OH and the catalyst was filtered. The solution was filtered and the heterogeneous catalyst was recovered. The recovered nano-NiZr₄(PO₄)₆ was washed 4 to 6 times with chloroform and ethyl acetate, and dried at 90°C for 5 h. We investigated recycling of the nano-NiZr₄(PO₄)₆ as catalyst for the synthesis of **4a**. The results showed that nano-NiZr₄(PO₄)₆ could be reused several times with a slightly decreased activity (run 1, 94%; run 2, 94%, run 3, 93%; run 4, 93%; run 5, 92%; run 6, 92%; run 7, 91%; run 8, 91%; and run 9, 90%).

4. Conclusions

We described an efficient one-pot synthesis of 4,4'-(phenylmethylene)bis(1*H*-pyrazol-5-ol)-3-carboxylates by the pseudo five-component reaction of phenylhydrazine, acetylenedicarboxylates, and aromatic aldehydes in the presence of nano-NiZr₄(PO₄)₆ at 60°C in water. The advantages offered by this method include short reaction time, simple procedure, high atom econ-



Scheme 2. Possible mechanism for the synthesis of 4,4'-(phenylmethylene)bis(1*H*-pyrazol-5-ol)3-carboxylates in the presence of nano-NiZr₄(PO₄)₆.

Table 2. Synthesis of 4,4'-(phenylmethylene)bis(1H-pyrazol-5-ol)3-carboxylates using nano-NiZr₄(PO₄)₆ at 60°C in water.

Entry	Aldehyde (Ar)	Product	Time (min)	Yield ^a (%)	M.p. (°C)	M.p. (°C) [ref.]
1	$4\text{-}\mathrm{NO}_2\text{-}\mathrm{C}_6\mathrm{H}_4$	4a	15	94	217 - 218	216-217 [14]
2	4-Cl- C_6H_4	4b	16	90	226-228	226-228 [15]
3	2,3-Cl- C_6H_3	4c	17	88	204 - 205	_
4	2-Me- C_6H_4	4d	23	86	186 - 187	_
5	C_6H_5	$4\mathrm{e}$	20	88	285 - 286	287-289 [15]
6	$2\text{-}\mathrm{Cl}\text{-}\mathrm{C}_{6}\mathrm{H}_{4}$	4f	20	87	269 - 271	267-269 [15]
7	4-Me- C_6H_4	$4\mathrm{g}$	23	85	197 - 199	$195 extsf{-}197$ $[15]$
8	$3\text{-}\mathrm{Br}\text{-}\mathrm{C}_{6}\mathrm{H}_{4}$	4h	20	86	255 - 257	_
9	$2\text{-}\mathrm{Br}\text{-}\mathrm{C}_{6}\mathrm{H}_{4}$	$4\mathbf{i}$	17	88	235 - 237	_
10	$4\text{-}\mathrm{OMe}\text{-}\mathrm{C}_{6}\mathrm{H}_{4}$	4j	25	82	215 - 217	_
11	2,3- OMe-C $_6H_3$	$4\mathbf{k}$	28	80	204-206	_

^aIsolated yield.

omy, excellent yields, use of no toxic organic solvent, and the employment of a cost-effective catalyst.

Acknowledgments

The authors are grateful to University of Kashan for supporting this work by Grant No: 159196/XXX.

References

 Wei, F., Zhao, B.X., Huang, B., Zhang, L., Sun, C.H., Dong, W.L., Shin, D.S., and Miao, J.Y. "Design, synthesis, and preliminary biological evaluation of novel ethyl 1-(2'-hydroxy-3'-aroxypropyl)-3-aryl-1Hpyrazole-5-car boxylate", *Bioorg. Med. Chem. Lett.*, **16**(24), pp. 6342-6347 (2006).

- Bailey, D.M., Hansen, P.E., Hlavac, A.G., Baizman, E.R., Pearl, J., DeFelice, A.F., and Feigenson, M.E. "3,4-diphenyl-1H-pyrazole-1-propanamine antidepressants", J. Med. Chem., 28(2), pp. 256-260 (1985).
- Sujatha, K., Shanthi, G., Panneer Selvam, N., Manoharan, S., Perumal, P.T., and Rajendran, M. "Synthesis and antiviral activity of 4,4'-(arylmethylene)bis(1H-pyrazol-5-ols) against peste des petits ruminant virus (PPRV)", *Bioorg. Med. Chem. Lett.*, **19**(15), pp. 4501-4503 (2009).
- Bandgar, B.P., Chavan, H.V., Adsul, L.K., Thakare, V.N., Shringare, S.N., Shaikh, R., and Gacche, R.N. "Design, synthesis, characterization and biological evaluation of novel pyrazole integrated benzophenones", *Bioorg. Med. Chem. Lett.*, 23(3), p. 912 (2013).
- Bekhit, A.A., Hymete, A., Asfaw, H., and Bekhit, A.E.D.A. "Synthesis and biological evaluation of some pyrazole derivatives as anti-malarial agents", Arch. Pharm. Chem., 345(2), pp. 147-154 (2012).
- Zhang, D., Wang, G., Tan, C., Xu, W., Pei, Y., and Huo, L. "Synthesis and biological evaluation of 3-(1Hindol-3-yl) pyrazole-5-carboxylic", *Arch. Pharm. Res.*, 34(3), pp. 343-355 (2011).
- Hurtado, I., Urbina, C., Suarez, C., Beyer, B., and Magro, A.M. "Preparation and evaluation of a soluble derivative of the antiallergic compound trans-2,3b,4,5,7, 8b,9, 10-octahydronaphtho [1,2-c:5,6c'] dipyrazole (LC-6)", Int. J. lmmunopharmac., 7(5), pp. 635-638 (1985).
- Domling, A. "Recent developments in isocyanide based multicomponent reactions in applied chemistry", *Chem. Rev.*, **106**(1), pp. 17-89 (2006).
- Domling , A., Wang, W., and Wang, K. "Chemistry and biology of multicomponent reactions", *Chem. Rev.*, **112**(6), pp. 3083-3135 (2012).
- Tejedor, D. and Garcia-Tellado, F. "Chemodifferentiating ABB' multicomponent reactions. Privileged building blocks", *Chem. Soc. Rev.*, **36**(3), pp. 484-491 (2007).
- Dekamin, M.G., Mokhtari, Z., and Karimi, Z. "Nanoordered B-MCM-41: An efficient and recoverable solid acid catalyst for three component Strecker reaction of carbonyl compounds, amines and TMSCN", *Sci. Iran.*, 18(6), pp. 1356-1364 (2011).
- Estevez, V., Villacampa, M., and Menendez, J.C. "Recent advances in the synthesis of pyrroles by multicomponent reactions", *Chem. Soc. Rev.*, 43(13), pp. 4633-4657 (2014).
- Hassankhani, A. "A rapid, one-pot, multi-component route to 4,4'-(arylmethylene)bis(3-methyl-1-phenyl-1H-pyrazol-5-ols)", J. Mex. Chem. Soc., 59(1), pp. 1-4 (2015).

- Niknam, K., Saberi, D., Sadegheyan, M., and Deris, A. "Silica-bonded S-sulfonic acid: an efficient and recyclable solid acid catalyst for the synthesis of 4,4' (arylmethylene)bis(1H-pyrazol-5-ols)", *Tetrahedron Lett.*, **51**(4), pp. 692-694 (2010).
- Karimi-Jaberi, Z., Pooladian, B., Moradi, M., and Ghasemi, E. "1,3,5-tris(hydrogensulfato) benzene: a new and efficient catalyst for synthesis of 4,4'-(arylmethylene)bis(1H-pyrazol-5-ol) derivatives", *Chin. J. Catal.*, **33**(11-12), pp. 1945-1949 (2012).
- Moosavi-Zare, A.R., Zolfigol, M.A., Zarei, M., Zare, A., Khakyzadeh, V., and Hasaninejad, A. "Design, characterization and application of new ionic liquid 1-sulfopyridinium chloride as an efficient catalyst for tandem Knoevenagel-Michael reaction of 3-methyl-1phenyl-1H-pyrazol-5(4H)-one with aldehydes", Appl. Catal. A: Gen., 467(2), pp. 61-68 (2013).
- Tu, X.C., Feng, H., Tu, M.S., Jiang, B., Wang, S.L., and Tu, S.J. "Multicomponent domino reactions of acetylenedicarboxylates: divergent synthesis of multi-functionalized pyrazolones and C-tethered bispyrazol-5-ols", *Tetrahedron Lett.*, 53(25), pp. 3169-3172 (2012).
- Safaei-Ghomi, J., Asgari-Keirabadi, M., Khojastehbakht-Koopaei, B., and Shahbazi-Alavi, H. "Multicomponent synthesis of C-tethered bispyrazol-5-ols using CeO₂ nanoparticles as an efficient and green catalyst", *Res .Chem. Intermed.*, 42(2), pp. 827-837 (2016).
- Kuarm, B.S. and Rajitha, B. "Xanthan sulfuric acid: An efficient, biosupported, and recyclable solid acid catalyst for the synthesis of 4,4'-(arylmethylene)bis(1H-pyrazol-5-ols)", Synth. Commun., 42(16), pp. 2382-2387 (2012).
- Sobhani, S., Hasaninejad, A.R., Maleki, M.F., and Parizi, Z.P. "Tandem knoevenagel-michael reaction of 1-phenyl-3-methyl-5-pyrazolone with aldehydes using 3-aminopropylated silica gel as an efficient and reusable heterogeneous catalyst", Synth. Commun., 42(15), pp. 2245-2255 (2012).
- 21. Seifi, M. and Sheibani, H. "High surface area MgO as a highly effective heterogeneous base catalyst for threecomponent synthesis of tetrahydrobenzopyran and 3,4dihydropyrano[c]chromene derivatives in aqueous media", *Catal. Lett.*, **126**(3-4), pp. 275-279 (2008).
- Polshettiwar, V., Decottignies, A., Len, C., and Fihri, A. "Suzuki-Miyaura cross-coupling reactions in aqueous media: green and sustainable syntheses of biaryls", *Chem. Sus. Chem.*, 3(5), pp. 502-522 (2010).
- Lipshutz, B.H., Ghorai, S., Leong W.W.Y., Taft, B.R., and Krogstad, D.V. "Manipulating micellar environments for enhancing transition metal-catalyzed cross-couplings in water at room temperature", *J. Org. Chem.*, **76**(12), pp. 5061-5073 (2011).

3294

- Gorodylova, N., Kosinova, V., Dohnalova, Z., Belina, P., and Sulcova, P. "New purple-blue ceramic pigments based on CoZr₄(PO₄)₆", *Dyes Pigm.*, **98**(3), pp. 393-404 (2013).
- 25. Liu, D.M. "Thermal diffusivity of porous $(Ca_{1-x}Mg_x)$ Zr₄(PO₄)₆ ceramic", *Mater. Chem. Physic.*, **36**(3-4), pp. 350-353 (1994).
- Li, Y. and Somorjai, G.A. "Nanoscale advances in catalysis and energy applications", *Nano Lett.*, 10(7), pp. 2289-2295 (2010).
- Safaei-Ghomi, J., Hatami, A., Shahbazi-Alavi H., and Ziarati, A. "CuFe₂O₄ and ZrP₂O₇ nanoparticles as highly effcient catalysts for the one-pot synthesis of phthalazine derivatives under solvent-free conditions", *Sci. Iran.*, 23(6), pp. 2705-2716 (2016).
- Safaei-Ghomi, J., Shahbazi-Alavi, H., and Heidari-Baghbahadorani, E. "ZnFe₂O₄ nanoparticles as a robust and reusable magnetically catalyst in the four component synthesis of [(5-hydroxy-3-methyl-1H-pyrazol-4yl) (phenyl) methyl]propanedinitriles and substituted 6-amino-pyrano[2,3-c]pyrazoles", J. Chem. Res., **39**(7), pp. 410-413 (2015). DOI: 10.3184/174751915X14358475706316.
- Safaei-Ghomi, J., Javidan, A., Ziarati, A., and Shahbazi-Alavi, H. "Synthesis of new 2-amino-4Hpyran-3,5-dicarboxylate derivatives using nanocrystalline MIIZr₄(PO₄)₆ ceramicsas reusable and robust catalysts under microwave irradiation", J. Nanopart Res., 17(8), pp. 338-350 (2015).
- 30. Safaei-Ghomi, J. and Shahbazi-Alavi, H. "A flexible one-pot synthesis of pyrazolopyridines catalyzed by

 $Fe_3O_4@SiO_2-SO_3H$ nanocatalyst under microwave irradiation", *Sci. Iran.*, **24**(3), pp. 1209-1219 (2017).

Biographies

Javad Safaei-Ghomi received the BS degree in Chemistry from the University of Kashan, Iran, in 1985, the MS degree in Organic Chemistry from the University of Mazandaran, Babolsar, Iran, in 1988, and the PhD degree in Organic Chemistry from the University of Wollongong, Australia, in 1995. He is currently Professor in the Department of Organic Chemistry at the University of Kashan, Iran. His research interests include asymmetric synthesis of amino acids, antioxidant and antibacterial activity of herbal extracts, using nanoparticles in multicomponent reactions, and new methods for functionalization of fullerene.

Hossein Shahbazi-Alavi obtained his MS degree in Organic Chemistry from the University of Kashan, Iran, in 2013, by the study of synthesis of phthalazine derivatives under solvent-free conditions. He has also received his PhD degree under the supervision of Professor Javad Safaei-Ghomi from the same university.

Abolfazl Ziarati obtained his MS degree in Organic Chemistry from the University of Kashan, Iran, in 2012, by the study of synthesis of tetrahydropyridines under mild conditions. He is currently a PhD candidate in the Department of Chemistry at the University of Tehran, Iran. His research interests are nanoscience and nanotechnology, and application of nanoparticles as catalyst in organic reactions.